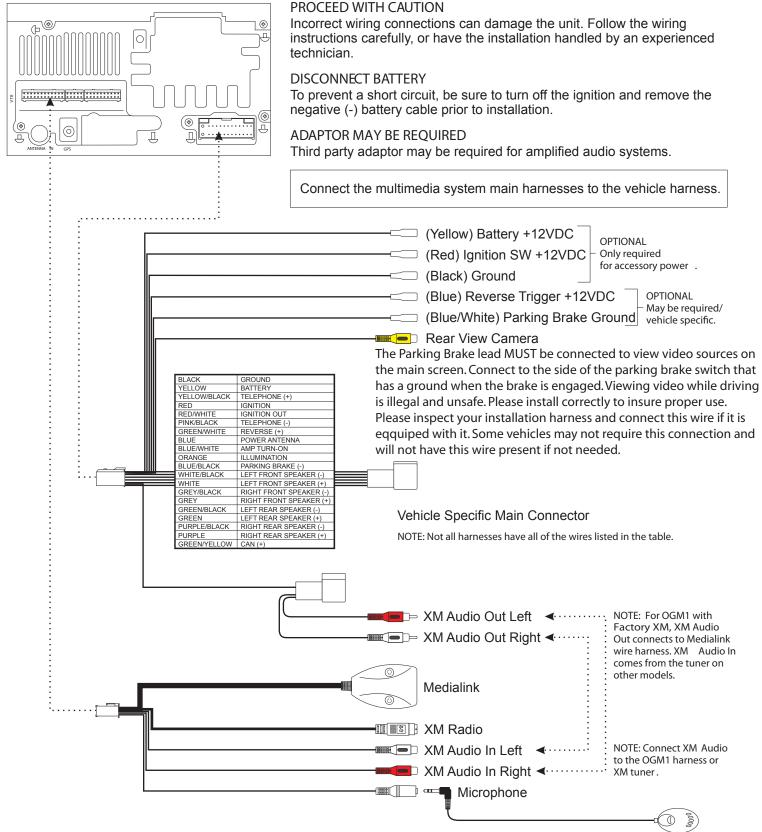
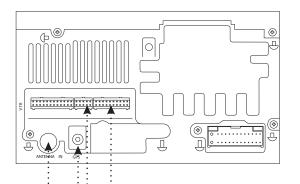


## Installation Guide for Harness Connections





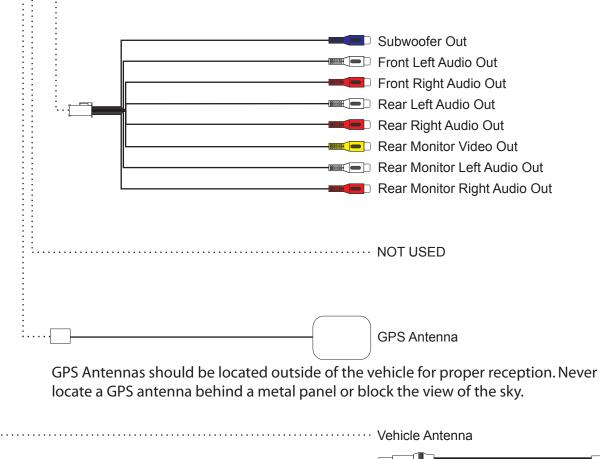
## Installation Guide for Harness Connections



## NOTE:

Vehicles with factory (OEM) backup cameras displayed in the rear view mirror will not be shown in the Advent Navigation Units main screen. These vehicles do not have wiring from the vehicle manufacturer to support this function.

Please check the application guide for vehicle specific notes or check our website *www.audiovoxuniversity.com* for additional vehicle specific information.



Included Antenna Adaptor may be required for some vehicles.

NOTE: After installation is complete, access the second page of the Settings menu and press and hold the "System Reset" button until the radio shuts off. Allow the radio to reboot completely to ensure proper connection with all OEM CAN features.

For Technical Support Call 1-800-225-6074